







#### Description

Mi-Wave's 262 Series Conical horns are fabricated with very close tolerances to ensure the precision of every horn manufactured by Mi-Wave. Each unit is supplied with a short section of circular waveguide supplied with a short section of circular waveguide and terminated in a standard round flange.

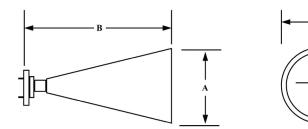
- Available from 12.4 to 325 GHz
- Nominal Gain of 10, 15, 20, and 25 dBi
- Made with Precise Dimensional
  Tolerance Control
- Gain Calibration is accurate to 0.5 dB over operating bandwidth.

Conical horns can be used to experimentally determine the gain of other antennas by using the substitution method. The conical horn and the antenna under test are alternately connected to a well-matched detector system in order to compare their relative power levels. The power level difference is then added to the appropriate level of the calibration curve to determine the absolute gain of the antenna under test.

Conical horns are also useful as power monitors in radars transmitter test, known-gain radiators in field propagation studies, and transmitting or receiving antennas in test bench applications.

#### **PLEASE NOTE:**

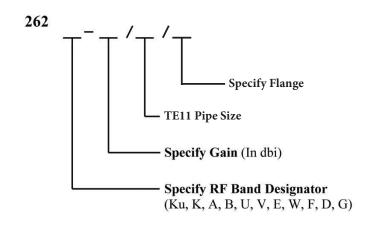
- 10, 15, 20 and 25dB models are available in all bands. Custom sizes also available.
- Gain calibration is an optional feature.



#### NOTE:

Due to wide variety of circular waveguide sizes and gain options, Consult Mi-Wave for dimensions.

#### **Ordering Information**



#### ORDER EXAMPLE:

Model number 262W-25/.094/387 is a conical horn operating in W-band with a 25dB gain and 0.094 circular waveguide.

## miwv.com



WR-10 Waveguide Conical Gain Horn Antenna Operating from 87 GHz to 100 GHz with a Nominal 25 dBi Gain with UG-387/U Round Cover Flange



## Gain Horns Technical Data Sheet

## Features

- Circular Waveguide Interface
- 87 GHz to 100 GHz

### **Applications**

- Antenna Measurements
- Wireless Communication

- 25 dBi Nominal Gain
- UG-387/U Round Cover Flange
- Laboratory Use
- Microwave Radio Systems

### Description

Waveguide conical gain horn antennas are used in a wide variety of applications due to their high power handling capability, low loss, high directivity, and near constant electrical performance across a broad bandwidth. Pasternack's PEWAN1052 WR-10 waveguide conical gain horn antenna operating from 87 GHz to 100 GHz with a nominal 25 dBi gain is part of our full line of RF components available for same-day shipping. This circular horn antenna has a gold plated brass body and a precision tolerance UG-387/U round cover flange. The 262 serie WR-10 waveguide conical gain horn antenna offers low gain variation across its operating frequency range.

### Configuration

Design	WR-10 Conical Gain Horn
Pattern	Directional
Polarization	Linear

### **Electrical Specifications**

Description	Minimum	Typical	Maximum	Units
Frequency Range	87		100	GHz
Nominal Gain		25		dBi
Horizontal Half Power Beam Width		10		Degrees
Vertical Half Power Beam Width		9		Degrees
VSWR		1.15:1		

#### **Mechanical Specifications**

<b>Size</b> Length Width Height	3.07 in [77.98 mm] 1.04 in [26.42 mm] 1.04 in [26.42 mm]
Weight	0.109 lbs [49.44 g]
Waveguide Interface	
Waveguide Size	WR-10
Flange Type	Round Cover
Flange Designation	UG-387/U

Click the following link (or enter part number in "SEARCH" on website) to obtain additional part information including price, inventory and certifications: WR-10 Waveguide Conical Gain Horn Antenna Operating from 87 GHz to 100 GHz with a Nominal 25 dBi Gain with UG-387/U Round Cover Flange PEWAN1052



WR-10 Waveguide Conical Gain Horn Antenna Operating from 87 GHz to 100 GHz with a Nominal 25 dBi Gain with UG-387/U Round Cover Flange

# Gain Horns Technical Data Sheet

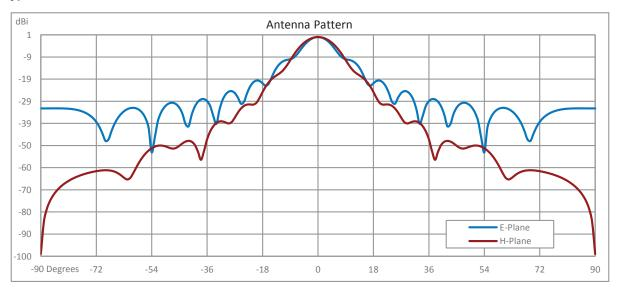
Brass, Gold

Body Material and Plating

Compliance Certifications (see product page for current document)

Plotted and Other Data

## **Typical Performance Data**



Click the following link (or enter part number in "SEARCH" on website) to obtain additional part information including price, inventory and certifications: WR-10 Waveguide Conical Gain Horn Antenna Operating from 87 GHz to 100 GHz with a Nominal 25 dBi Gain with UG-387/U Round Cover Flange PEWAN1052

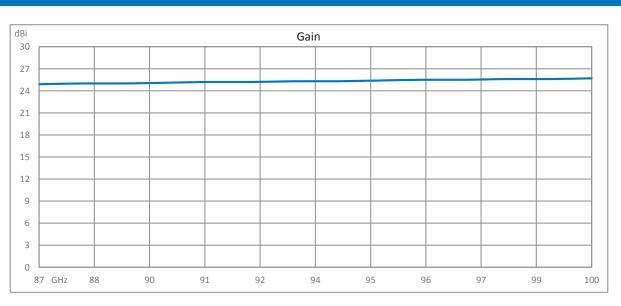
262 serie



WR-10 Waveguide Conical Gain Horn Antenna Operating from 87 GHz to 100 GHz with a Nominal 25 dBi Gain with UG-387/U Round Cover Flange



## **Gain Horns Technical Data Sheet**



## 262 Serie

**CAD Drawing** WR-10 Waveguide Conical Gain Horn Antenna Operating from 87 GHz to

100 GHz with a Nominal 25 dBi Gain with UG-387/U Round Cover Flange

